

Siemens Digital Industries Software

Simcenter 3D for durability simulation

Enabling in-depth fatigue and life analysis

Solution benefits

- Explore multiple design options and optimize your design for strength and fatigue performance
- Perform fatigue life prediction analyses quickly and accurately accounting for realistic loading conditions
- Get insightful and rapid feedback on critical durability areas
- Simulate realistically the durability performance of complex connections and welded joints
- Predict component loads and optimize system level fatigue performance through load-transfer path approach
- Take advantage of the new materials and manufacturing processes using accurate fatigue methods

Simcenter[™] 3D software offers a distinctive suite of tools to support fatigue design in all stages of development. This includes easy-touse wizards for strength and fatigue in the design phase, fatigue information on the current simulated part, detailed analysis of complex load scenarios, including weldments and connections, and new materials and manufacturing processes.

The best way to predict a product's strength and durability

Shorter development cycles and ever-increasing quality requirements have stretched the test-based durability approach to the limits. Evaluating and refining the durability performance by simulation methods is the only valid alternative. The durability modules of Siemens Digital Industries Software's Simcenter 3D give you access to state-of-the art analysis methods, enabling engineers to interactively assign loads to a model. The solution permits efficient analysis of seam and spot welds as well as new methodologies for composite materials.

Simcenter 3D for durability simulation

Eliminate over- or under-designed components

Analyze loads acting on the critical regions and improve the load flow from the application points that have the greatest influence on the critical areas, which is much better than just reinforcing around the critical area.

Enabling a more efficient and safe physical validation

Virtual test rig experiments facilitate the analysis of the impact of individual load events on component damage. Such analysis also permits the flexibility to define your specific load scenarios for each of the components, thereby saving testing time.

Include manufacturing and assembly aspects in durability analysis

New materials and manufacturing processes often have an important influence on fatigue behavior. With Simcenter 3D, one can take into account such manufacturing defects while performing durability analysis.

Design right the first time

To perform fatigue analysis in an efficient way, durability modules provide access to:

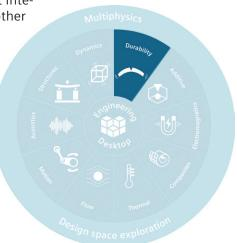
• Test data such as load data, test schedule definitions, etc.

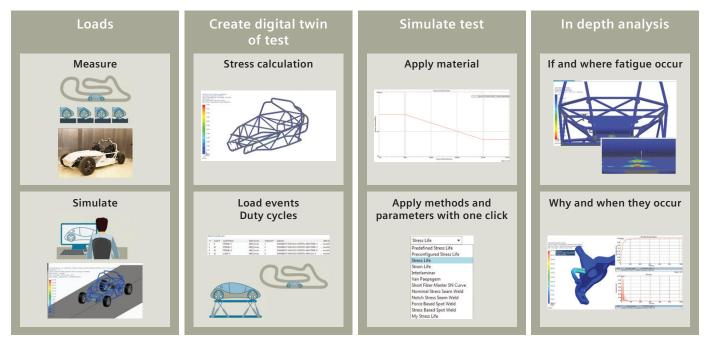
- Simulation data, such as multibody results and finite element simulations of the digital twin
- State-of-the-art fatigue simulation methods
- Fatigue-specific postprocessing

Providing a platform for multidiscipline simulation

The Simcenter 3D durability solution is part of a larger, integrated multidiscipline simulation environment with the Simcenter 3D Engineering Desktop at the core for centralized pre-/postprocessing for all Simcenter 3D solutions. This integrated environment helps you to achieve faster CAE processes and streamline multidisci-

pline simulations that integrate durability and other disciplines like stress and strain from structural solutions, load prediction using motion solution and short or long-fiber composites nonlinear behavior prediction up to tight integration for damage tolerant design.





Industry applications

Aerospace and defense

Simcenter 3D is used to predict mechanical system fatigue life for landing gears, control mechanisms, slat tracks and other critical assemblies. Local stress concentrations are identified based on all possible combinations of local load conditions to address durability problems long before prototypes are built. A wide range of methods can localize weak spots and assess fatigue life.

Automotive and transportation

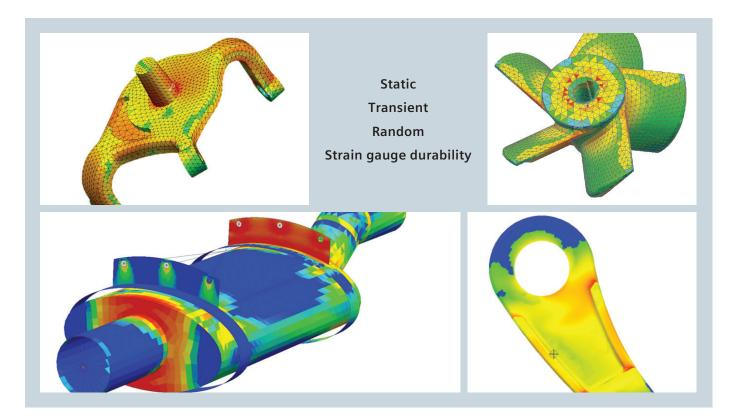
Simcenter 3D is used to execute fatigue-life assessments on body frames, panels, cross-members and door systems as well as on sunroofs, latches and locking systems. The Simcenter 3D Durability module also enables a high degree of accuracy for specific seam and spot weld analyses. Advanced numerical durability predictions can be applied to engines, powertrain parts, engine brackets, gear box chain heels and exhaust lines.

Industrial machinery

In industrial applications, achieving cost efficiencies depends on critical parts that are typically subjected to large dynamic multiaxial load cases. Any metal component subjected to dynamic loading cycles can be efficiently optimized. Simcenter 3D Durability can be used to determine rotor base fatigue life in large rotating machines.

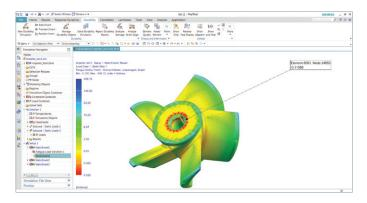
Marine

Simcenter 3D Specialist Durability connection modeling allows you to have a digital twin for kilometers of welds performed in ship structures. For high-end yachts with lots of composite materials, the Simcenter 3D Specialist Durability Composite Fatigue module facilitates state-of-the-art analysis.



Simcenter 3D Durability wizard

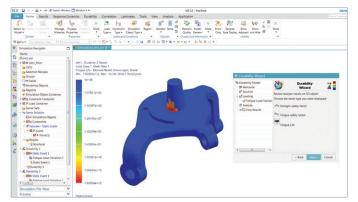
Simcenter 3D Durability wizard is a simulation wizard for calculating the fatigue life of mechanical components subjected to cycles of loading. This solution is performed after users have calculated a stress state from static loading using a finite element (FE) solver. The durability algorithms in the wizard are based on the crack initiation method for fatigue analysis.



Module benefits

- Improves robustness by predicting the life of product designs and determining which design features are over- or under designed
- Reduces physical testing costs by allowing you to analyze product life in a virtual environment
- Accelerates product design by allowing designers to quickly perform what-if reanalysis of new designs
- Understand the impact of changes to product durability

- Use linear stress or strain results in static solutions with NX[™] software stress wizard, Simcenter Nastran[®] software, MSC Nastran, Abaqus and ANSYS
- Define the cyclic loadings that define the duty cycle of the part over its lifetime
- Compute static safety factors, fatigue safety factors and fatigue life
- Available fatigue criterion: Smith-Watson-Topper, strain or stress life
- Display contour plots for strength safety factor, fatigue safety factor or fatigue life
- Prepare a technical durability report



	a 9 • 0 • 1	Worksheet in Durability Info	imation - Microsoft Excel	
Ĥ	Home Insert Page Layout	Formulas Data Review View		v 🕜 🗆 🛱
	E10 - 🖍			
1	A	В	С	D
1	Durability 2			
2				
3	Fatigue Load Variations			
4	Load Variation	Number of Cycles	Scaling Factor	Scaling Function
5	Fatigue Load Variation 1	7000	7.000000	Full Unit Cycle
6				
7	Fatigue Analysis Options			
8	Evaluation Type	Options		
		Ultimate		
9	Stress Safety Factors	Von_Mises		
		Number of Fatigue Duty Cycles: 1e+20		
	Fatigue Safety Factors	Fatigue Strength Factor: 1		
	Fatigue Life	Smith_Watson_Topper		
12				
	Results			
	Coordinate System	Absolute Rectangular		
	Number of LoadCases:	1		
	Load Case 1: Number of Iterations			
17		Strength Safety Factor(Unitless)	Fatigue Safety Factor(Unitless)	Fatigue Life(DutyCycles)
	Iteration 1			
	Max	1.18E+05	4.96E+03	1.00E+36
	Min	1.60E+01	2.09E-01	1.45E+14
21				
4 4	▶ H Durability Report / 2			•

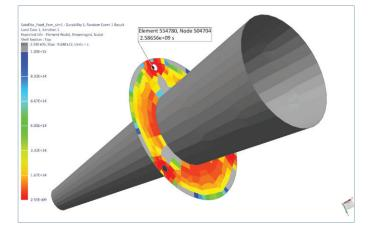
Simcenter 3D Advanced Durability

Simcenter 3D Advanced Durability software helps to validate product's structural integrity over its lifecycle under either simple or complex loading conditions. Expert analysts use this solution to perform in-depth fatigue analysis and life calculations to help them determine product durability based on Simcenter Nastran, Simcenter 3D Response Dynamics, MSC Nastran, ANSYS and Abaqus solutions. Based on the crack initiation method for fatigue calculation, the user has a choice of multiple life criteria and can account for mean stress effects, notch effects, hardening effects and biaxial stress effects. Fatigue and strength safety factors, fatigue life and damage results are viewable as contour plots.

Module benefits

- Save time with what-if redesigns
- Improves product design robustness by determining the life of product designs
- Reduces physical testing costs by enabling you to analyze product life in a virtual environment

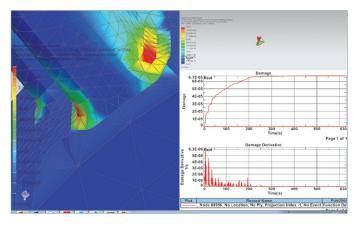
- Simcenter 3D integration leverages geometry associativity to quickly evaluate the impact of changing geometrical features on durability
- Industry standard life criteria, stress direction approaches, mean stress effects, notch effects, cyclic stress-strain relations and rainflow cycle counting
- Static, transient (including flexible body) and random events
- Strain gauge durability





Simcenter 3D Specialist Durability Modeling

Simcenter 3D Specialist Durability Modeling provides a rich and intuitive tool set to prepare solutions, send them to the solver and postprocess durability results. It enables the setup of complex durability scenarios with many finite element and load history cases. Durability solutions may be configured using the provided parameters or configured to follow the standard procedures of the user.



Module benefits

- Intuitive and flexible parameter-based setup
- Quickly isolate fatigue-critical locations and load cases under complex duty cycles
- Understand the cause of fatigue problems

Key features

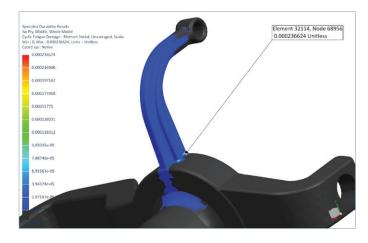
- Parameter-driven analysis types, solver profiles and durability simulation objects
- Direct component-load importing from prototype measurements or Simcenter 3D multibody simulation and third-party, time-data formats
- Integration with Simcenter Testlab[™] software loaddata processing tools for durability load-case selection
- Assign complex duty cycles to assemblies and their connections, including seam and spot welds
- Dedicated 2D and 3D postprocessing scenarios

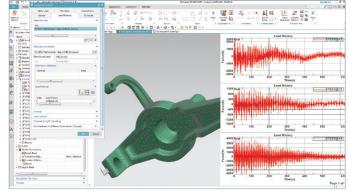
$\wedge \rightarrow$	₩ ^t Σ	└─_t	₽d	Гd	đ	đ	8		d.	100		ď	
Block Load	Superposition	Transient	Duty	Flexible	Manage	Durability	Local	Function	Simulation	Strain	Solve	Model	More
Event	Event	Event	Cycle	Body Event	Events	Solution	Definition	Definition	Objects	Gage		Check	•
Load Events 👻							Special	list Solution				•	

		U X	Stress in most damaging strain gaugo
General Load Histories FE R	sults Static Load Pre-stress Connections	<u>^</u>	130 Real
Inputs		A	100
Index Load History 1 WHEEL@+X 2 WHEEL@+Y 3 WHEEL@+Y 4 WHEEL@+RX 5 WHEEL@+RY	Data Source Index Subcase MBS_Forces 1 DURABILITY KNUCKLE] CONTI MBS_Forces 2 DURABILITY KNUCKLE] CONTI MBS_Forces 3 DURABILITY KNUCKLE] CONTI MBS_Forces 3 DURABILITY KNUCKLE] CONTI MBS_Forces 3 DURABILITY KNUCKLE] CONTI MBS_Forces 5 DURABILITY KNUCKLE] CONTI MBS_FORCES 5	IOL ARMI STEER+ IOL ARMI STEER+ IOL ARMI ICA+X	Rene and a second secon
5 WHEEL®+KY 6 UCA@+X 7 UCA@+Y 8 UCA@+Z 9 STEER@+X 10 STEER@+Y	MBS_Forces 5 DURABILITY KNUCKE; CONT MBS_Forces 6 DURABILITY KNUCKE; CONT MBS_Forces 7 DURABILITY KNUCKE; CONT MBS_Forces 8 DURABILITY KNUCKE; CONT MBS_Forces 9 DURABILITY KNUCKE; CONT MBS_Forces 9 DURABILITY KNUCKE; CONT MBS_Forces 9 DURABILITY KNUCKE; CONT	IOL ARM J LCA+Z IOL ARM J UCA+X IOL ARM J UCA+Y	100 10 12 14 1 100 2 46 10 12 14 1 100 Record Name Function Type 10 12 14 1 100 Record Name Function Type 10 12 14 1 100 Record Name Function Type 10 12 14 1
Matching Type Name Matching		· ·	A 100 No Even. No ry, No Projected, Strein Sager (1 - Even. 2) by Projected Detailion (1) Page 1 of 10000 Real
Matching Results		^	Ê 1000
E Load - Load History 1 9 STEER⊕+X 10 STEER⊕+X 11 STEER⊕+Z 12 LCA⊕+X 12 LCA⊕+X 13 LCA⊕+Y 14 LCA⊕+X 7 G UCA⊕+X 7 UCA⊕+X 9 8 UCA⊕+Z	Data Source Subcase, Subcase, Subcase MaS_forcer, 2 DutABILITY KNUCCLE; CONTROL MSS_forcer, 3 DutABILITY KNUCCLE; CONTROL MSS_forcer, 5 DutABILITY KNUCCLE; CONTROL MSS_forcer, 7 DutABILITY KNUCCLE; CONTROL MSS_forcer, 8 DutABILITY KNUCCLE; CONTROL MSS_forcer, 9 DutABILITY KNUCCLE; CONTROL	NAN STERA-Y NAN STERA-Z NAN (CA-Y NAN (CA-Y NAN (CA-Z NAN (CA-X	
		OK Cancel	Plot Record Name Function Type Top, No Event, No Ply, No Direction, Strain Gage g1 - Elem. 237907 Function Definition (1) Page 1 of Page 1 of

Simcenter 3D Specialist Durability solver

Using Simcenter 3D Specialist Durability solver is the basic solver for specialist fatigue analysis. It may be run on the same computer or independently in batch mode. It provides all standard durability methodologies but may easily be extended with any fatigue methodology due to unique openness via user-defined fatigue methods.





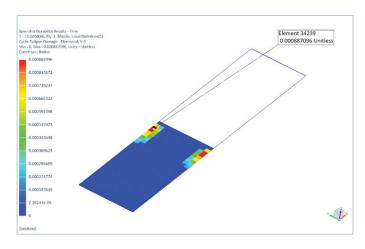
Module benefits

- Reduce fatigue analysis time
- Quick and accurate fatigue-life predictions based on realistic loading conditions
- Explore multiple design options and optimize the design for fatigue performance

- Industry standard fatigue-life solver with proven accuracy and speed
- Parallel processing enabled with the standard license
- All industry standard methods
- New and unique user defined methods interface
- Batch processing

Simcenter 3D Specialist Durability Composite Fatigue

Simcenter 3D Specialist Durability Composite Fatigue provides a unique methodology for analyzing short and continuous-fiber composites. It can incorporate stiffness reduction and stress redistribution during the fatigue life of composites under complex load situations. New technologies reduce the effort it takes to test for parametrization of the methods.





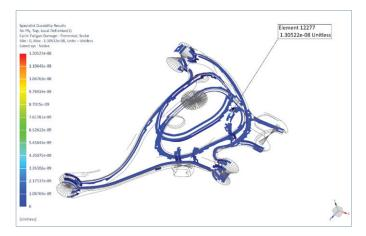
Module benefits

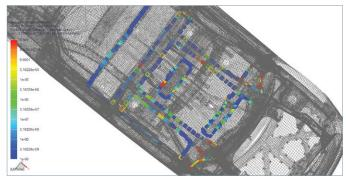
- Know the real progressive damage behavior of your composite material
- Allows damage-tolerant design
- Ability to predict fatigue damage to composite material
- Defined parameter identification processes available

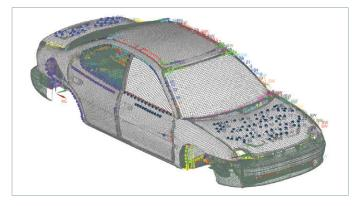
- Unique workflow that enables stiffness reduction and stress redistribution
- Variable amplitude and multiaxial loads
- Ply-based fatigue behavior modeled with no tests on full stacking needed
- Master SN-curve approach for arbitrary short-fiber orientations
- Intra- and Interlaminar methods for continuous-fiber composites
- Integrated with continuous damage models and analysis with Simcenter Samcef[®] software solvers
- User-defined methods, including stiffness reduction and stress redistribution

Simcenter 3D Specialist Durability for Connections

Simcenter 3D Specialist Durability for connections allows you to set up and conduct special spot weld and seam weld analysis runs. Welds are taken from connections modeled in Simcenter 3D, defined in the xMCF format, or detected in existing meshes. The load setup and analysis are conducted with the same tools from Simcenter 3D Specialist Durability Modeling and may even be mixed in one analysis case.







Module benefits

- Comprehensive software to predict fatigue of seam and spot welds under arbitrary loading conditions
- Provides most accurate prediction of seam welds fatigue life without remodeling
- Increases engineers' throughput by enabling automatic detection of weld topologies
- Powerful software to handle welded assemblies irrespective of size and number of welds
- Efficiently handles both traditional approaches and most accurate approaches on the same model
- Validate more weld variants and its fatigue life within shorter development cycles
- Understand and improve fatigue testing for seamwelded assemblies

- Innovatively designed algorithms: Automatic detection of welds and weld geometry from FE models and groups based on joint types, penetration grade and sheet thickness
- Support industry typical FE connection modeling for seam and spot welds
- Handles all load cases: transient, random, harmonic, proportional and non-proportional and schedules
- Special tools for seam welds: Mesh independent notch stress method (R1MS, R03MS, R005MS), including notch effects (effective notch stress method) using the microstructural length ρ^{\star}
- User-defined methodologies can access all weld data

Capabilities chart

General capabilities	Specific capabilities	Simcenter 3D Durability Wizard	Simcenter3D Advanced Durability	Simcenter 3D Specialist Durability Modeling	Simcenter 3D Specialist Durability solver	Simcenter 3D Specialist Durability Composite Fatigue	Simcenter 3D Specialist Durability for Connections
	Loads from Simcenter Testlab			•	•	•	•
	Loads from industry test formats (IST, MSC, EDAS,)			•	•	•	•
	Loads from Simcenter 3D Motion		•	•	•	•	•
es	Finite element results (Simcenter Nastran, Simcenter Samcef, ABAQUS, ANSYS, universal format)	•	•	•	•	•	•
Loads and stresses	Block load events	•	•	•	•	•	•
d sti	Superposition events (unlimited number of loadcases, automatic matching)			•	•	•	•
s an	Transient events (editor to select increments, change order, invert ordering)		•	•	•	•	•
oad	Pre-stress and static load cases		•	•	•	•	•
	Flexible event (directly analyse Simcenter3D Motion Flexible Body)			•	•	•	•
	Duty cycle events			•	•	•	•
	Duty cycles from spreadsheets			•			
	Random vibration loads		•	•	•		•
	Simcenter3D material database	•	•	•	•	•	•
Materials	Generation of material set based on existing material data (UML, universal slope,)			•			
	Material individually assigned to selection and groups	•	•	•			
ž	Weld standard data (IIW, Eurocode, BS,)		•	•			
	Durability databases		•	•			
	Directly from finite element calculation	•	•	•			
Setup	Inherit or overwrite materials	•	•	•			
Se	Parameter databases			•			
	User defined analysis types - define methods and parameters in one selection			•			
	High cycle fatigue – stress-life	•	•	•	•		
	Low cycle fatigue – strain-life	•	•	•	•		
	Infinite life – safety factor / margin of safety	•	•	•	•		
	User defined fatigue methods			•	•		
<u> </u>	Structural stress seam weld analysis		•				•
olve	Notch stress seam weld analysis (incl notch severity)						•
os pr	Stress based spot weld analysis						•
ls ar	Force based spot weld analysis						•
hod	User defined weld methods						•
mei	Multiple mean stress influence methods		•	•	•	•	•
Fatigue methods and solve	Multiaxial fatigue		•	•	•	•	•
	Notch/size effects – stress gradient correction		•	•	•	•	•
	Localized parameters (material/parameter map)			•	•		
	Fatigue below surface method			•	•		
	Use material data for user defined probability of survival			•	•		•
	Multiple damage accumulation rules (linear)		•	•	•	•	
	Short-fiber reinforced composites (master SN-curve approach)					•	

General capabilities	Specific capabilities	Simcenter 3D Durability Wizard	Simcenter3D Advanced Durability	Simcenter 3D Specialist Durability Modeling	Simcenter 3D Specialist Durability solver	Simcenter 3D Specialist Durability Composite Fatigue	Simcenter 3D Specialist Durability for Connections
	Intra-ply fatigue of endless-fiber composites (unidirectional/woven. etc)		•			•	
	Inter-ply fatigue of endless-fiber composites (unidirectional/woven. etc)					•	
ds	Automatic iterarion of FE runs to account for global stiffness changes					•	
Fatigue methods and solver (continued)	Arbitrary damage accumulation					•	
	User defined damage rules for composites					•	
tigu anc (cor	Parallel processing (local and on external machines)			•	•	•	•
Fa	Different methods (e.g. stress-life and weld) on different locations(groups) in one analysis		•	•	•	•	•
	Different methods (e.g.different parameters) on one group in one analysis			•	•	•	•
	Damage/lifetime	•	•	•	•	•	•
	Detailed analysis of stress (max/min/max amplitude, mean)		•	•	•	•	•
	Mileage/Real lifetime			•	•	•	•
	Design life factors			•	•	•	•
g	Safety factors	•	•	•	•	•	•
Postprocessing	Individual for groups		•	•			
roce	Individual for events of duty cycles			•			
ostp	For intermediate time steps			•		•	
ĕ	Hot spot detection			•			
	Detailed function analysis on strain gauge and individual nodes/elements		•	•			
	Function analysis on all critical planes			•			
	Damage accumulation time histories			•			
	Load contribution analysis			•			

Legend:

• = included in module

Note: Simcenter 3D Engineering Desktop is a minimum prerequisite for all Simcenter 3D products. Other dependency or prerequisites may apply for individual products.

Siemens Digital Industries Software plm.automation.siemens.com

Americas+1 314 264 8499Europe+44 (0) 1276 413200Asia-Pacific+852 2230 3333

 \circledast 2019 Siemens. A list of relevant Siemens trademarks can be found <u>here</u>. Other trademarks belong to their respective owners.